

INDEX

Permadeck	Novodeck	Vitawall	Lunaviga	Astraviga
Collection	Collection	Collection	Collection	Collection
6	7	9	11	12



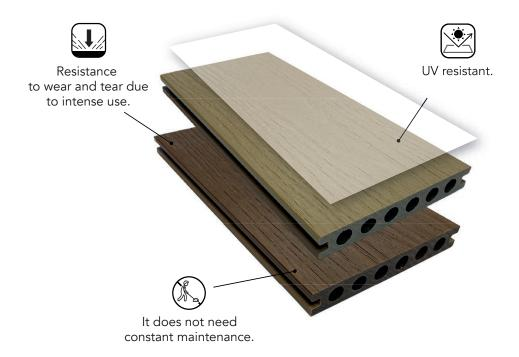
Leading brand in coextruded WPC (Wood Plastic Composite) products, globally recognized for its innovative design and cutting-edge technology.

At One Decking, we combine the natural beauty of wood with the durability of plastic, offering high-quality outdoor solutions that are both aesthetically appealing and exceptionally resilient.

Each piece of **One Decking** is meticulously designed using sustainable materials and advanced production techniques, enabling us to offer products that not only meet but exceed international standards. With a presence in numerous countries around the world, **One Decking** has become synonymous with excellence and trust in the outdoor products sector.

Everseal

Our coextrusion process ensures products with a protective layer, **Everseal**, One Decking's leading technology. **Everseal** enhances resistance to wear, weather and UV rays, ensuring that our decking, beams and wall panels maintain their impeccable appearance for years. This advanced technology provides a protective barrier that maximizes durability and minimizes maintenance, allowing you to enjoy your outdoor spaces with peace of mind and confidence.



Benefits



UV resistant.



Environmentally friendly.



Resistance to wear and tear due to intense use.



 $\label{eq:decomposition} \mbossed\ \mbossed\$



Resistant to weather conditions such as cold, rain, heat, humidity, etc.



It does not need constant maintenance.



Periodic cleaning is not necessary.

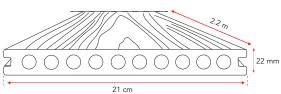


It does not allow the proliferation of insects and organisms that degrade the wood.

Permadeck Collection -

Excellent for outdoor areas providing an aesthetic and durable finish.







ADVANTAGES



Natural wood appearance.

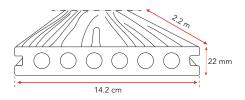


Novodeck Collection -

Excellent for outdoor areas providing an aesthetic and durable finish.







ADVANTAGES



Natural wood appearance.



Permadeck y Novodeck Accessories -

Our accessories help ensure a durable and aesthetically pleasing installation, maximizing lifetime functionality.

4 x 3.2 cm



The **joint clip** and **screw** kit is essential for a firm and durable installation, ensuring the stability and aesthetic design of the floor.

For the installation of the deck, the following are required:

- 20 sets per m² for Permadeck.
- 30 sets per m² for Novodeck.

 $3 \times 2.5 \times 0.72$ cm



The **Starter clip** is used to fasten the first deck board without visible screws, ensuring a clean and stable finish.

For the installation of the deck, the following are required:

• 4.5 clips per m² for Permadeck y Novodeck.



Vitawall Collection -

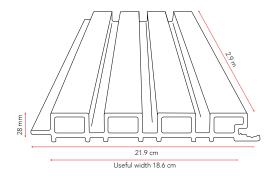
Ideal for covering and decorating walls, both indoors and outdoors.

Bourbon



Cinnamon





ADVANTAGES



Natural wood appearance.



Vitawall Moldings

Our accessories help ensure a durable and aesthetically pleasing installation, maximizing lifetime functionality.



The stainless steel **screw** is designed to offer durability and resistance in outdoor environments, ensuring a firm and stable installation.

12 screws/m² average are required.

Moldings add a sophisticated touch, enhancing the design of your panels by providing an aesthetic finish.



* The **L-trim molding** reinforces and protects the corners of paneled walls, providing a clean and aesthetic finish.



* Start or end wall molding for exterior panels can be used as end molding.



* The **corner molding** provides a modern exterior design for your project and is the most visually unobtrusive way to finish a corner and continue to another end.

^{*} Available in Bourbon and Cinnamon colors

Lunaviga Collection

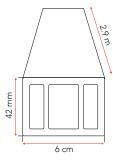
Perfect for outdoor use such as pergolas and roofs.

Bourbon



Cinnamon





ADVANTAGES



Natural wood appearance.



Astraviga Collection

Perfect for outdoor use such as pergolas and roofs.

Bourbon



Cinnamon



12 cm

ADVANTAGES



Natural wood appearance.



Lunaviga y Astraviga accessories

Our accessories help ensure a durable and aesthetically pleasing installation, maximizing lifetime functionality.

End caps are used when the beam ends are exposed, provide a smooth finish, covering the holes in the sides to ensure a uniform finish.

6 x 4.2 cm



12 x 6.2 cm



End caps for Lunaviga and Astraviga availables in Bourbon and Cinnamon colors.

5 x 3 cm



On the second

The **L-angle** allows the beams to expand and contract naturally, while ensuring they are firmly secured. The angle goes on each beam. Available in **Bourbon** and **Cinnamon** colors.

The stainless steel **screw** is designed to offer durability and resistance in outdoor environments, ensuring a firm and stable installation.

For Lunaviga 3 screws per m/L and 3 L-angles per m/L are required. For Astraviga 6 screws per m/L and 6 L-angles per m/L are required.

